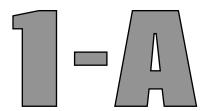
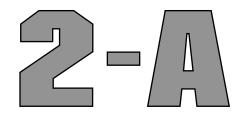
2006-2007 PLAYOFF BERTHS BREAKDOWN






92 1-A	#	Conferences	32-WC	48-WC	64-WC	
Schools	Schools		teams	teams	teams	
EAST	3	Waccamaw	1	1	2	
	3	Southeastern	1	1	2	
	4	Albemarle	1	1	3	
	5	Atlantic	2	3	3	
	6	Atlantic 6	2	3	4	
	6	Coastal Plains	2	3	4	
	6	Super 6	2	3	4	
	6	Carolina	2	3	4	
	6	Tar Roanoke	2	3	4	
Total	45		15	21 berths	30 berths	
			berths	3 wildcards	2 wildcards	
			1	8 byes		
			wildcard			
WEST	3	Western	1	1	2	
		Highlands				
	7	Big Smoky	2	3	4	
	4	Little Smoky	1	1	3	
	7	Yadkin Valley	2	3	4	
	4	Rocky River	1	1	3	
	9	Northwest	2	3	5	
	2	Mid-State	1	1	2	
	2	Southern	1	1	2	
		Piedmont				
Total	37		11 berths	14 berths 10	25 berths	
			5	wildcards 8	7 wildcards	
			wildcards	byes		
Total	83					
	9	Independent				
		Schools				

LATION S CHANTER/INDEPENDENT SCHOOLS IN PLAYOFFS - In accordance with NCHSAA policy, Independent/charter schools will have an apportunity to qualify 1 team into playoffs by having a play-in game at the WC located the closest geographically to that team.

89 2-A	#		32-WC	48-WC teams	64-WC
		Conferences		48-wc teams	
Schools	Schools		teams		teams
EAST	7	Mid-State	2	3	4
	6	North State	2	3	4
	4	Northeastern	1	1	3
		Coastal			
	4	Waccamaw	1	1	3
	4	Southeastern	1	1	3
	8	East Central	2	3	5
	6	Eastern Plains	2	3	4
	6	Northern Carolina	2	3	4
Total	45	Garonna	13 berths	18 berths 6	30 berths 2
10.0.			3	wildcards 8 byes	wildcards
			wildcards	windcards o byes	windcards
WEST	7	Central Carolina	2	3	4
WEST	7	Mountain Valley	2	3	4
	6	Southern Piedmont	2	3	4
	6	Catawba Valley	2	3	4
	6	Western Athletic	2	3	4
	3	Southwestern	1	1	2
	5	Rocky River	2	3	3
	4	Western	1	1	3
		Highlands			
Total	44		14 berths	20 berths 4	28 berths 4
			2	wildcards 8 byes	wildcards
			wildcards		
Total	89				

2006-2007 PLAYOFF BERTHS BREAKDOWN



93 3-A	#	Conferences	32-WC	48-WC	64-WC
Schools	Schools		teams	teams	teams
EAST	6	Mid-State	2	3	4
	7	Triad	2	3	4
	8	Cape Fear	2	3	5
		Valley			
	6	NEW 6	2	3	4
	6	Eastern	2	3	4
		Carolina			
	3	NE Coastal	1	1	2
	3	Mideastern	1	1	2
	6	Coastal	2	3	4
Total	45		14 berths	20 berths	29 berths
			- 2	4	3
			wildcards	wildcards	wildcards
				8 byes	
WEST	7	Mountain	2	3	4
		Athletic			
	3	Southwestern	1	1	2
	4	Big South	1	1	3
	3	Catawba Valley	1	1	2
	3	Queen City	1	1	2
	8	North	2	3	5
		Piedmont			
	7	South	2	3	4
		Piedmont			
	7	Mid-Piedmont	2	3	4
	6	Piedmont Triad	2	3	4
Total	48		14 berths	19 berths	30 berths
			- 2	5	2
			wildcards	wildcards	wildcards
				8 byes	
Total	93				

94 4-A	#	Conferences	32 -WC	48 -WC	64-WC
Schools	Schools		teams	teams	teams
EAST	8	Tri-Seven	2	3	5
	7	CAP 7	2	3	4
	8	Greater Neuse River	2	3	5
	8	PAC 6	2	3	5
	8	Mid-Southeastern	2	3	5
	7	Two Rivers	2	3	4
	2	Coastal	1	1	2
	4	Mid-eastern	1	1	3
	52		14 berths	20 berths	33 berths
				4	0
			wildcards	wildcards	wildcards
				8 byes	
WEST	3	Big South	1	1	2
	4	Queen City	1	1	3
	6	MECA – 6	2	3	4
	8	Southwestern	2	3	5
	7	Northwestern	2	3	4
	7	Central Piedmont	2	3	4
	7	Metro	2	3	
	42		12 berths	17 berths	26 berths
			4	7	6
			wildcards	wildcards 8 byes	wildcards
TOTAL	94				